ORIGINAL ARTICLE



Intimate Partner Violence in Turkey: The Turkish Intimate Partner Violence Attitude Scale-Revised

Ezgi Toplu Demirtaș¹ · Zeynep Hatipoğlu-Sümer² · Frank D. Fincham³

Published online: 20 September 2016

© Springer Science+Business Media New York 2016

Abstract This study documents psychometrics of the Turkish version of Intimate Partner Violence Attitude Scale-Revised (IPVAS-R; Fincham et al. in *Psychological Assessment, 20,* 260–269, 2008). Dating college students (n=280) from four universities completed Turkish versions of the IPVAS-R, Multidimensional Measure of Emotional Abuse, Physical Assault of Conflict Tactics Scale - Revised, and Ambivalent Sexism Inventory. Confirmatory factor analysis supported the three factor structure of the IPVAS-R, albeit with an item change from the Abuse to the Control factor, due to the cultural nuances. This factor structure was cross validated with a second independent sample of 205 dating college students. Convergent validity and satisfactory internal consistency were also reported. The IPVAS-R was found to be a psychometrically sound measure to gauge attitudes toward psychological

This study is part of the first author's PhD thesis submitted to the Department of Educational Sciences, Middle East Technical University in 2015 under the supervision of second author. The first author was financially supported by Scientific and Technical Research Council of Turkey (Türkiye Bilimsel ve Teknolojik Araştırma Kurumu, TÜBİTAK).

Ezgi Toplu Demirtaş ezgi.toplu@kocaeli.edu.tr; ezgitoplu@hotmail.com

Zeynep Hatipoğlu-Sümer zeynep@metu.edu.tr

Frank D. Fincham ffincham@fsu.edu

Faculty of Education, Department of Educational Sciences, Kocaeli University, 41380, İzmit, Kocaeli, Turkey

- Faculty of Education, Department of Educational Sciences, Middle East Technical University, Ankara, Turkey
- FSU Family Institute, Florida State University, Tallahassee, FL, USA

and physical dating aggression among college students outside of North America.

Keywords Attitudes toward psychological and physical aggression · Psychological and physical aggression · Dating college students · Scale adaptation

Since Makepeace's (1981) pioneering study, physical dating violence remains widespread among college students and is not limited to Western culture (Straus 2004; Chan et al. 2008). For example, among 8666 dating college students from 31 universities in 16 countries an unacceptably large percentage (median = 29 %, range = 17–45 %) assaulted their dating partners in the last 12 months (Straus 2004). Another sample of nearly 16,000 college students from 21 countries yielded similar results in that reported physical violence towards a dating partner in the previous 12 months was unacceptably high (median = 30 %, range = 17–44 %; Chan et al. 2008). In a Turkish sample (n = 834), 46.0 % of female and 34.7 % of male students reported perpetrating physical violence at least once in their relationships (Toplu and Hatipoglu-Sümer 2011).

Psychological aggression, defined as verbal aggression and nonverbal behaviors that are not directed at the partner's body, however is also important for two reasons. First, the recipients of such aggression suffer deleterious effects and often judge psychological aggression as worse than physical aggression (see Murphy and Cascardi 1999; O'Leary and Jouriles 1994). Second, psychological aggression predicts the occurrence of the first act of physical aggression (Murphy and O'Leary 1989). Psychological aggression also occurs at alarming rates among dating college students, reaching as high as 90 % (Harned 2001; Hines and Saudino 2003; Jenkins and Aube 2002; Leisring 2013; Neufeld et al. 1999). For example, Harned (2001) found that 85 % of women and 84 % of men performed psychologically aggressive acts in



the year prior to the assessment. The most frequently performed type of aggression was emotional abuse (78 % for women; 77 % for men), followed by isolation (64 % for women; 61 % for men), intimidation and threats (58 % for women; 63 % for men), and economic abuse (8 % for women; 12 % for men). In Turkey, Toplu and Hatipoglu-Sümer (2011) reported high rates of psychological aggression (85.2 % and 75.6 % for dating women and men, respectively).

Given high prevalence rates, the need for understanding attitudes that facilitate aggression is apparent; data have consistently shown that attitudes toward psychological aggression may put college students at increased risk of such aggression (e.g., Aloia and Solomon 2013; Capezza and Arriaga 2008; Fincham et al. 2008; Reitzel-Jaffe and Wolfe 2001; Toplu-Demirtaş 2015). To illustrate, Reitzel-Jaffe and Wolfe (2001) tested a model in which negative beliefs regarding gender and violence (including attitudes toward psychological aggression) predicted relationship abuse (r = .50). Similar results were found in Turkey as Toplu-Demirtaş (2015) documented a strong relationship between the acceptability of psychological aggression and its actual occurrence (r = .47).

The link between attitudes toward physical aggression and its perpetration is also well documented (Archer and Graham-Kevan 2003; Clarey et al. 2010; Nabors and Jasinski 2009; Orpinas et al. 2013; Straus 2004). In the International Dating Violence study, Straus (2004) found a high level of agreement (median = 42 %, range = 26 % - 79 %) with the item, "I can think of a situation when I would approve of a husband slapping a wife's face." The correlation between approval of such behavior in a culture and physical violence perpetration in the culture was .26. In a similar vein, Archer and Graham-Kevan (2003) assessed beliefs about aggression and physical aggression among a sample of college students (n = 40; 11 men and 29 women), shelter women (n = 40), and male prisoners (n = 46) who reported at least one act of physical aggression to their current partner and the findings largely supported the relation between attitudes and aggression. The link between the acceptance and perpetration of violence is also evident in high school (Clarey et al. 2010). Using annual surveys to study students from the sixth to twelfth grades, Orpinas et al. (2013) identified the trajectories of physical aggression and found that students who were in the low perpetration trajectory (65 %) showed the least acceptance of aggression whereas students in the high perpetration trajectory (27 %) showed the most acceptance. Thus, aggression and acceptability trajectories followed a similar pattern.

The attitude-behavior association may be remarkably influential in developing prevention programs. Variables such as attitudes that justify aggression, (Avery-Leaf et al. 1997, Macgowan 1997), and knowledge and norms regarding dating violence (Foshee and Langwick 2004; Jaycox et al. 2006) have been at the core of prevention programs. Designing prevention programs that challenge and alter attitudes toward dating aggression may be effective in reducing dating aggression. Indeed, Hendy et al.

(2003) suggest that the success of prevention programs will increase provided that they stay focused on changing the "cognition, affection and behaviors" of "aggressors".

With a few notable exceptions, the vast majority of research on dating violence has been conducted in Western societies, with the majority of participants being Caucasian. Thus, our understanding of attitudes toward dating aggression and the association between attitudes toward dating aggression and its occurrence is limited to individualistic cultures and may not apply to non-Western and collectivistic cultures where relationships are highly valued.

As a consequence, there is a need for both culture specific and cross-cultural studies on attitudes toward dating aggression and its occurrence. Fundamental to such research is the need for psychometric instruments that measure attitudes toward psychological and physical violence. In Turkey, two scales have been used; Sezer's (2008) Turkish adaptation of the Acceptance of Couple Violence Scale (Foshee et al. 1992), which gauges "attitudes toward physical dating violence" and Yumuşak and Şahin's (2014) Turkish adaptation of Attitudes towards Dating Violence Scales (Price et al. 1999), which assesses "attitudes toward physical, sexual and psychological aggression". Both scales were targeted at adolescents in high schools. The first is brief (11 items) and provides a limited assessment whereas the second has different numbers of items and structures for males (3 subscales and 39 items) and females (3 subscales and 37 items).

The need for a brief yet comprehensive measure designed for dating college students in Turkey is evident. Rather than develop a new scale, we examined the viability of the Intimate Partner Violence Attitude Scale - Revised (IPVAS-R, Fincham et al. 2008), a 17-item self-report measure designed to gauge attitudes toward psychological and physical aggression in dating relationships of college students. It has three subscales; Abuse (8 items) involves accepting attitudes regarding threats, verbal attacks, blame, and hurt (e.g., "As long as my partner doesn't hurt me, 'threats' are excused"). Control (5 items) comprises endorsement of attitudes regarding controlling behaviors in the dating relationships (e.g.," I would be flattered if my partner told me not to talk to someone of the other sex"). Violence (4 items) includes holding attitudes about the use of physical acts in a dating relationship (e.g., "I think it is wrong to ever damage anything that belongs to a partner").

Fincham et al. (2008) demonstrated good stability for the measure (test-retest over a 14 week interval was .58, .53 and .39, for control, abuse and violence, respectively) and acceptable internal consistency for a research tool (alphas > .70). The scale also exhibited good discriminant validity. As regards concurrent validity Violence had the highest association with physical aggression, whereas Abuse and Control were related to psychological aggression. As for predictive validity, after controlling for relationship satisfaction and initial levels of the predicted variable, Violence predicted demand/withdrawal and psychological aggression perpetration 14 weeks later.



It appears that as a valid and reliable instrument, the IPVAS-R is a useful starting point for use in cross-cultural research where the attitudes of college students in a collectivistic culture may differ from those located in an individualistic culture. Thus, the aim of this study is to evaluate its cross-cultural applicability in a sample of participants in Turkey, a collectivistic, non-Western culture.

Method

Participants

Participants were 280 students (195 women, 84 men and 1 person who did not indicate gender) from 18 to 32 years of age ($M = 22.22 \ SD = 2.30$). The sample was drawn from major state universities in Ankara, a Midwestern urban city in Turkey. Average relationship length was two years (M = 24.71, SD = 25.10; range = 1–132 months). Most (79.6%) perceived the relationship as stable and serious with only 6.4% saying that they had a casual relationship. A substantial percentage (55.4%) planned to get married to their current partner whereas 34.3% did not have any idea about the future of the relationship; 11.8% reported cohabiting and 26.1% reported that the relationship was their first one. Participants were not dating to each other.

Procedure

Approval was obtained from the Human Subjects Ethics Committees of the universities before administering any questionnaires. The study was conducted in classes with the permission of the class instructor. Clear instructions for the aim of the study, conditions of participation (volunteering, confidentiality, anonymity), and risks (recalling abuse) were provided both verbally and on the inform consent. Participants were particularly asked not to involve partners/friends in the activity. No incentives were offered. It took approximately 10 to 15 min for the participants to complete all the measures.

Measures

Demographic Information Basic demographics (sex, age, name of the university, and grade level) and relationship characteristics (current relationship status, length of the relationship in months, seriousness of the current relationship, future of current relationship, and former relationship status) were obtained.

Intimate Partner Violence Attitude Scale - Revised (**IPVAS-R**) We used a well-established forward translation-back translation method to develop a Turkish version of the IPVAS-R. First, four academics (two from psychological

counseling, one from English language teaching and one from the curriculum and instruction) proficient in English and Turkish, translated the IPVAS-R into Turkish. Second, we compared the four translations for each item, and picked the one that best reflected the original meaning. We then asked two additional academics (one from English language teaching and one from psychological counseling) to back-translate the items into English. Next, we compared and evaluated the back translated items with the original items and found no difference in terms of wording or meaning. After the completion of back translation, two instructors from the Department of Turkish Language reviewed the Turkish version of the scale with regard to grammar, fluency, and intelligibility. We corrected very minor grammar mistakes based on their feedback. Then, as a final step, a new academic from psychological counseling evaluated the scale on cultural fit, content, wording, and layout. No changes were requested and the instrument was ready for cognitive interviewing which is recommended for adaptation studies (Collins 2003). Cognitive interviewing allows the exploration of cognitive processes. Two students -one male and one female- separately "thought out loud" while completing IPVAS-R. They also assessed all items one by one, evaluated the appearance and length of the scale, the clarity of the instructions, and the clearness of the items and ratings. Both the first author and participants agreed that they did not have any difficulty. Then, we finalized the Turkish version of IPVAS-R.

As with the original scale, participants provided answers using a 5-point Likert type scale from "strongly disagree" to "strongly agree" (with items 2, 4, 5, and 8 reverse coded). Higher scores reflected more accepting attitudes of psychological and physical aggression.

Multidimensional Measure of Emotional Abuse (MMEA)

To assess psychological dating aggression perpetration, we utilized 7 items subscales of the Turkish version of the MMEA (Murphy and Hoover 1999): Restrictive Engulfment (RE, e.g., secretly searched through the other person's belongings), Denigration (D, e.g., said that someone else would be a better partner), Hostile Withdrawal (HW, e.g., sulked or refused to talk about an issue), and Dominance/Intimidation (D/I, e.g., threw, smashed, hit, or kicked something in front of the other person). Preliminary findings were consistent with the original scale's structure, and the scale was regarded as valid and reliable to measure psychologically aggressive acts in Turkish college students' dating relationships (Toplu-Demirtaş and Hatipoğlu-Sümer 2013).

Each item is rated on an 8-point frequency scale for the past 6 months. Scores are obtained by summing responses and ranged between 0 and 42 for each subscale with higher scores indicating more psychological aggression. In the present study, Cronbach's coefficient alphas (α) for RE, D, HW, and D/I were .79, .83, .88, and .81, respectively.



Physical Assault of the Conflict Tactics Scale – Revised (CTS-R) To assess physical dating violence perpetration, we used the 5 item Physical Assault (PA) subscale of the Turkish version of the CTS –R (Straus et al. 1996). Only minor acts of physical PA (throwing something, twisting arm or hair, pushing or shoving, grabbing and slapping) were evaluated in the current study.

The rating and scoring procedure of PA is similar to the MMEA. Scores range between 0 and 30 with higher scores indicating more physical assault. Turhan et al. (2006) adapted and evaluated the reliability and validity of Turkish version of the CTS -R, and concluded that it had adequate psychometrics. In the current study, α was .83.

Ambivalent Sexism Inventory (ASI) To measure sexist attitudes, we employed Benevolent Sexism (BS) and Hostile Sexism (HS) subscales of the Turkish version of the ASI (Glick and Fiske 1996). BS (11 items, e.g., "men are complete without women") and HS items (11 items, e.g., "women are too easily offended") were rated on a six point scale (1 = disagree strongly to 6 = agree strongly). Higher scores reflect more sexist attitudes. The ASI was translated in to Turkish and shown to be valid and reliable by Sakallı-Uğurlu (2002). In the present study, Cronbach alphas were .86 for BS and .81 for HS.

Power


To ensure sufficient power, we conducted a power analysis using NIESEM (Dudgeon 2003) based on the work of MacCallum et al. (1996). Our sample size (280) was above the minimum required (218).

Results

Construct Validity of IPVAS-R

Prior to conducting a Confirmatory Factor Analysis (CFA) we examined the assumptions of CFA. First, missing cases did not exceed 2 %. The Little MCAR Test (Little and Rubin 1987) was not significant, $\chi 2 = 104.11$ (df = 95; p = .25) indicating no identifiable pattern of missingness. We therefore used an Expectation-Maximization (EM) algorithm to impute missing values (Tabachnick and Fidell 2007).

We checked multivariate outliers by calculating Mahalanobis distances; 16 cases were considered outliers since the critical value was exceeded, $\chi 2$ (17) = 40.79, (p < .001). We therefore conducted analyses with and without the outliers and did not find that the results differed significantly. The results reported therefore include outliers to maximize sample size.



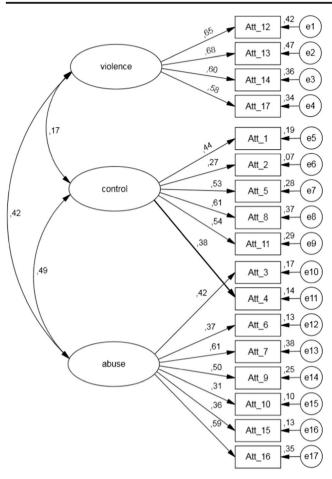
Fit Indices For RMSEA, we followed Browne and Cudeck's (1993) recommendation: RMSEA < .05, close fit; .05 < RMSEA < .10, mediocre fit; RMSEA > .10, poor fit. For $\chi 2/df$ ratio, Kline (2005) recommends $\chi 2/df < 3$. For SRMR and CFI, we considered Hu and Bentler (1999)'s suggestions, a SRMR less than .08, and a CFI greater than .95, respectively. We also checked the significance of parameter estimates, standardized regression weights and squared multiple correlations for overall evaluation of the scale.

CFA of IPVAS-R The model yielded the following fit indices, $\chi 2$ (116, N = 280) = 335. 81, Bollen-Stine corrected p = .00), $\chi 2$ /df ratio = 2.90, RMSEA = .08 (90 % CI = .07–.09) which indicates mediocre fit (Browne and Cudeck 1993), standardized RMR (SRMR) was .08, equal to the suggested cutoff value (Hu and Bentler 1999). However, CFI was .71. A quick inspection showed an obvious misspecification in that item_4 was not a good indicator of the Abuse ($\beta = -.06$) factor but instead appeared to belong to the Control factor as indicated by a large modification index.

We therefore performed a new CFA with item_4 specified as an indicator of the Control factor. The factor loading of item_4 increased to .38 (from -.06), with a variance of 14 % in Control (Fig. 1). The overall fit indices indicated an adequate model fit, $\chi 2$ (116, N=280) = 310.00, Bollen-Stine corrected p=.00, $\chi 2/\mathrm{df}=2.67$, CFI = .75, RMSEA = .08 (CI 90 % = .07–.09), SRMR = .08 (Browne and Cudeck 1993). Significant t values suggested that all the items were indicators of their relevant latent construct and no modification indices had high values. Finally, Cronbach's alpha for the full IPVAS-R was .72. Internal consistency for Violence, Control and Abuse subscales were .72, .62, and .65, respectively.

Cross Validation Given the change made regarding item_4, we cross validated the factor structure of the Turkish IPVAS-R, with a new sample of 205 dating college students from the major state and private universities in Ankara, (149 females and 54 were males, 2 did not report gender). Their ages ranged from 18 to 34 (M = 23.15 SD = 3.28). The sample was similar to the previous one in terms of demographics. We repeated the





chi square= 310,007 df= 116 p= ,000 Normed chi square= 2,672 CFI= ,745 RMSEA= ,077 (90%CI ,067 - ,088)

Fig. 1 Estimates of parameters of confirmatory factor analysis for Turkish IPVAS-R

same procedures for assumption checking, and handled violations in the same way we did previously. Likewise, we followed the same steps for the CFA.

The results of second CFA indicated an adequate model fit, $\chi 2$ (116, N=205, Bollen-Stine corrected p=.00; $\chi 2/df$ ratio = 2.24; RMSEA = .08 (90 % CI = .07–.09); SRMR = .08; CFI = .79. The bootstrapped standardized factor loadings ranged between .41 and .89 for violence, .25 and .63 for control, and .30 and .69 for abuse. In sum, we cross validated the results of the CFA with another sample of dating college students and the results provided good empirical evidence for the construct validity of IPVAS-R.

Convergent Validity of IPVAS-R

As theoretically expected, Violence had the strongest association with physical assault (r = .23, p < .01), Control with Restrictive Engulfment (r = .38, p < .01) and Abuse with Denigration (r = .30, p < .01) and Dominance/Intimidation (r = .30, p < .01). The remaining correlations shown in

Table 1 were significant and positive (Cohen 1988). As also shown in Table 1, Violence was positively associated with Control (r = .11, p < .05) and Abuse (r = .27, p < .01). The correlation between Abuse and Control, was also positive (r = .29, p < .01).

The relationships between IPVAS_R subscales, hostile sexism, and benevolent sexism were found to be mostly significant, positive and weak to moderate. Violence correlated with Hostile Sexism (r = .15, p < .05). Control, however, was related to both Hostile (r = .31, p < .01), and Benevolent Sexism (r = .33, p < .01). The same pattern was also found for Abuse.

Discussion

In the current study, we investigated the psychometric soundness of a Turkish version of the IPVAS-R across two independent samples with similar demographics in a collectivistic culture. The IPVAS-R was translated into Turkish through a rigorous translation-back translation process to ensure equivalency and to eliminate cultural bias. Secondly, a CFA was conducted to see if the hypothesized three-factor structure proposed by Fincham et al. (2008) would emerge in this new cultural context. Though the model fit the data satisfactorily, when we checked the significance of parameter estimates to ascertain that items properly loaded on the related factors, we saw that one item (item 4 on Abuse factor) did not. Closer inspection immediately indicated that the item belonged to the Control factor. Attitudes toward jealousy (I do not mind my partner doing something just to make me jealous), in Turkish culture, seemed to be perceived differently, not as Abuse but as Control instead. A new CFA with this item specified as an indicator of Control demonstrated better model fit, factor loadings, and squared multiple correlations. This model was then cross validated in a second independent sample.

The finding that the jealousy item in Turkish culture was perceived as a Control item instead of an Abuse item is not surprising. Being jealous as a means of control in premarital relationships is perceived as a desired behavior, which manifests itself in common as "the man/woman who loves gets jealous" (Hortaçsu 2015). For instance, the most frequently experienced psychologically aggressive acts of the college dating women from their partners were jealousy (71.4 %) and those acts were perceived as least abusive (Aslan et al. 2008). Furthermore, Restrictive Engulfment of the MMEA (assesses the acts of controlling the partner due to jealousy) was more closely related to Control (r = .38) compared to Abuse (r = .20). Perceived as a sign of love in Turkish culture, dating college students appeared to have differed in their attitudes toward psychological aggression concerning jealousy, perhaps viewing it in a more favorable light than an abusive behavior. Consequently, with a minor change involving one item that became an indicator of Control rather than Abuse, the three-factor structure of the IPVAS-R was confirmed



Table 1 Means, SDs, internal consistencies, and intercorrelations among IPVAS-R subscales, psychological aggression, physical assault, and sexism

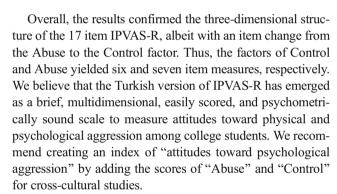
	1	2	3	4	5	6	7	8	9	10
1. Violence	1	.11*	.27**	.13*	.10	.06	.14*	.23**	.15*	.08
2. Control		1	.29**	.38**	.04	.16**	.13*	.09	.31**	.33**
3. Abuse			1	.20**	.30**	.20**	.30**	.23**	.31**	.28**
4. Restrictive				1	.34**	.44**	.49**	.41**	.08	.11
5. Denigration					1	.41**	.59**	.49**	.02	05
6. Withdrawal						1	.53**	.30**	.13*	.09
7. Dominance							1	.49**	.08	.08
8. Physical								1	.05	.07
9. Hostile									1	.53**
10. Benevolent										1
Mean	5.58	15.93	15.08	8.66	3.08	13.92	3.84	1.51	40.96	41.71
SD	2.60	4.33	4.52	7.73	5.19	9.38	5.17	3.49	10.48	10.13
α	.72	.62	.65	.79	.83	.88	.81	.83	.81	.86

N=280. Restrictive = Restrictive Engulfment; Withdrawal = Hostile withdrawal; Dominance = Dominance/intimidation; Physical = Physical assault; hostile = Hostile sexism; Benevolent = Benevolent sexism

providing evidence for construct validity. Cross-validation of this finding in Turkish culture was demonstrated with an independent sample.

As expected, the sub-scales of the IPVAS-R were moderately positively related, yet quite distinct from each other, which was consistent the original findings for the scale (Fincham et al. 2008). Considering attitude-behavior relationships, the IPVAS-R reflected positive associations in the ways anticipated. The strongest correlate of Violence was Physical Assault (r = .23, p < .01). Abuse was also closely correlated to Physical Assault, whereas Control was not. The findings were consistent with those obtained by Fincham et al. (2008). Among psychological aggression variables, the strongest correlates of Control and Abuse were Restrictive Engulfment (r = .38, p < .01), Denigration and Dominance/Intimidation (rs = .30, p < .01). As repeatedly noted (e.g., Murphy and Hoover 1999; Murphy et al. 1999), the robust association of Dominance/Intimidation with physical assault presented itself here as the close association between attitudes toward physical aggression and Dominance/Intimidation, which provided further validity data.

Consistent with previous studies, dating college students with more accepting attitudes of aggression seemed to engage in more psychologically and physically aggressive acts toward their partners (e.g., Aloia and Solomon 2013; Capezza and Arriaga 2008; Clarey et al. 2010; Fincham et al. 2008; Forbes et al. 2006; Karakurt et al. 2013; Kernsmith 2005; Orpinas et al. 2013; Toplu-Demirtaş 2015). For sexism, dating college students with higher scores on sexist beliefs tended to get higher attitude scores (Capezza & Arriaga; Forbes et al. 2006; Ryan and Kanjorski 1998; Toplu-Demirtaş 2015; Yumuşak 2013).



The findings of this study should be interpreted in the light of its limitations. Foremost among these is that the sample was not randomly selected but rather recruited from currently dating college students coming from selected private and public universities in a single city. The extent to which the sample is representative of college students throughout Turkey is open to question. Second, females were overrepresented in the sample perhaps reflecting a greater willingness to participate in surveys about relationships. The sampling and gender bias limit generalizability (Fraenkel and Wallen 2012). Finally, we could not confirm the factor structure separately for men and women samples due to overrepresentation of women and the small sample size. Given potential differences in attitudes towards dating violence across gender, it is important to demonstrate measurement equivalence across men and women for the Turkish adaptation of the IPVAS-R. Clearly, our findings need to be replicated with a more representative and larger sample. Finally, longitudinal data on attitudes towards dating violence is needed.

Notwithstanding the limitations outlined, adaptation of the IPVAS-R seems a promising start to fulfilling the need for a



p < .05, **p < .01

psychometrically sound measurement that can be used crossculturally to gauge attitudes toward psychological and physical aggression among college students in dating relationships. Further adaptations of the IPVAS-R have the potential to allow researchers to conduct cross-cultural studies to investigate differences and similarities in attitudes toward aggression across cultures. Such research will add a further dimension to the existing literature on developing culturally sensitive prevention programs in colleges.

References

- Aloia, L., & Solomon, D. (2013). Perceptions of verbal aggression in romantic relationships: The role of family history and motivational systems. Western Journal of Communication, 77(4), 411–423. doi:10.1080/10570314.2013.776098.
- Arbuckle, J., & Wothke, W. (1999). AMOS 4 user's reference guide. Chicago: Smallwaters Corp.
- Archer, J., & Graham-Kevan, N. (2003). Do beliefs about aggression predict physical aggression to partners? *Aggressive Behavior*, 29, 41–54. doi:10.1002/ab.10029.
- Aslan, D., Vefikuluçay, D., Zeyneloğlu, S., Erdost, T., & Temel, F. (2008). Ankara'da iki Hemşirelik Yüksekokulu'nun birinci ve dördüncü sınıflarında okuyan öğrencilerin flört şiddetine maruz kalma, flört ilişkilerinde şiddet uygulama durumlarının ve bu konudaki görüşlerinin saptanması araştırması. Ankara: Hacettepe Üniversitesi Kadın Sorunları Araştırma ve Uygulama Merkezi.
- Avery-Leaf, S., Cascardi, M., O'Leary, K. D., & Cano, A. (1997). Efficacy of a dating violence prevention program on attitudes justifying aggression. *Journal of Adolescent Health*, 21, 11–17.
- Browne, M. W., & Cudeck, R. (1993). Alternative ways of assessing model fit. In K. A. Bollen & J. S. Long (Eds.), *Testing structural equation models* (pp. 136–162). Newbury Park: Sage.
- Capezza, N. M., & Arriaga, X. B. (2008). You can degrade but you can't hit: Differences in perceptions of psychological versus physical aggression. *Journal of Social and Personal Relationships*, 25, 225– 245. doi:10.1177/0265407507087957.
- Chan, K. L., Straus, M. A., Brownridge, D. A., Tiwari, A., & Leung, W. C. (2008). Prevalence of dating partner violence and suicidal ideation among male and female university students worldwide. *Journal of Midwifery & Women's Health*, 53, 529–537. doi:10.1016/j.jmwh.2008.04.016.
- Cheung, G. W., & Lau, R. S. (2008). Testing mediation and suppression effects of latent variables: Bootstrapping with structural equation models. *Organizational Research Methods.*, 11(2), 296–325. doi:10.1177/1094428107300343.
- Clarey, A., Hokoda, A., & Ulloa, E. C. (2010). Anger control and acceptance of violence as mediators in the relationship between exposure to interparental conflict and dating violence perpetration in Mexican adolescents. *Journal of Family Violence*, 25, 619–625. doi:10.1007/s10896-010-9315-7.
- Cohen, J. (1988). Statistical power analysis for the behavioral sciences (2nd ed.). Hillsdale: Lawrence Earlbaum Associates.
- Collins, D. (2003). Pretesting survey instruments: An overview of cognitive methods. *Quality of Life Research*, *12*, 229–238. doi:10.1023/A:1023254226592.
- Dudgeon, P. (2003). NIESEM: A computer program for calculating noncentral interval estimates (and power analysis) for structural equation modeling [Computer software]. Melbourne, Australia: University of Melbourne.

- Fincham, F. D., Cui, M., Braithwaite, S., & Pasley, K. (2008). Attitudes toward intimate partner violence in dating relationships. *Psychological Assessment*, 20, 260–269. doi:10.1037/1040-3590.20.3.260.
- Forbes, G. B., Adams-Curtis, L. E., Pakalka, A. H., & White, K. B. (2006). Dating aggression, sexual coercion, and aggression-supporting attitudes among college men as a function of participation in aggressive high school sports. *Violence against Women*, 12, 441–455. doi:10.1177/1077801206288126.
- Foshee, V. A., & Langwick, S. (2004). Safe Dates: An adolescent dating abuse prevention curriculum. [Program manual]. Center City: Hazelden Publishing and Educational Services.
- Foshee, V., Fothergill, K., & Stuart, J. (1992). Results from the teenage dating abuse study conducted in Githens Middle School and southern high schools. Technical Report (Unpublished). Chapel Hill: University of North Carolina.
- Fraenkel, J., Wallen, N., & Hyun, H. (8th ed). (2012). How to Design and Evaluate Research in Education. New York: McGraw-Hill
- Glick, P., & Fiske, S. T. (1996). The Ambivalent Sexism Inventory: Differentiating hostile and benevolent sexism. *Journal of Personality and Social Psychology*, 70, 491–512. doi:10.1037/0022-3514.70.3.491.
- Harned, M. S. (2001). A multivariate analysis of risk markers for dating violence victimization. *Journal of Interpersonal Violence*, 17, 1179– 1197. doi:10.1177/088626002237401.
- Hendy, H. M., Weiner, K., Bakerofskie, J., Eggen, D., Gustitus, C., & McLeod, K. C. (2003). Comparison of six models for violent romantic relationships in college men and women. *Journal of Interpersonal Violence*, 18(6), 645–665.
- Hines, D. A., & Saudino, K. J. (2003). Gender differences in psychological, physical, and sexual aggression among college students using the revised conflict tactics scale. *Violence and Victims*, 18(2), 197–217. doi:10.1891/vivi.2003.18.2.197.
- Hortaçsu, N. (2015). Zamanda aile ailede zaman. İstanbul: İmge Kitabevi.
- Hu, L., & Bentler, P. M. (1999). Cutoff criteria for fit indexes in covariance structure analysis: Conventional criteria versus new alternatives. Structural Equation Modeling: A Multidisciplinary Journal, 6(1), 1–55. doi:10.1080/10705519909540118.
- Jaycox, L. H., McCaffrey, D., Eiseman, B., Aronoff, J., Shelley, G. A., Collins, R. L., et al. (2006). Impact of a school-based dating violence prevention program among Latino teens: Randomized controlled effectiveness trial. *Journal of Adolescent Health*, 39(5), 694–704.
- Jenkins, S. S., & Aube, J. (2002). Gender differences and gender-related constructs in dating aggression. *Personality and Social Psychology Bulletin.*, 28, 1106–1118. doi:10.1177/01461672022811009.
- Karakurt, G., Keiley, M., & Posada, G. (2013). Intimate relationship aggression in college couples: Family-of-origin violence, egalitarian attitude, attachment security.
- Kernsmith, P. (2005). Exerting power or striking back: A gendered comparison of motivations for domestic violence perpetration. *Violence and Victims*, 20(2), 173–185. doi:10.1891/088667005780905605.
- Kline, R. B. (2005). *Principles and practice of structural equation modeling* (2nd ed.). New York: The Guilford Press.
- Leisring, P. A. (2013). Physical and emotional abuse in romantic relationships: Motivation for perpetration among college women. *Journal of Interpersonal Violence*, 28, 1437–1454. doi:10.1177/0886260512468236.
- Little, R. J. A., & Rubin, D. B. (1987). Statistical analysis with Missing data. New York: John Wiley.
- MacCallum, R. C., Browne, M. W., & Sugawara, H. M. (1996). Power analysis and determination of sample size for covariance structure modeling. *Psychological Methods*, 1(2), 130–149. doi:10.1037 /1082-989X.1.2.130.
- Macgowan, M. J. (1997). An evaluation of a dating violence prevention program for middle school students. Violence & Victims, 12, 223–235.



Makepeace, J. M. (1981). Courtship violence among college students. *Family Relations*, *30*, 97–102. doi:10.2307/584242.

- Mardia, K. V. (1970). Measures of multivariate skewness and kurtosis with applications. *Biometrika*, 57(3), 519–530.
- Murphy, C. M., & Cascardi, M. (1999). Psychological abuse in marriage and dating relationships. In R. L. Hampton (Ed.), Family violence prevention and treatment (2nd ed., pp. 198– 226). Beverly Hills: Sage.
- Murphy, C. M., & Hoover, S. A. (1999). Measuring emotional abuse in dating relationships as a multifactorial construct. *Violence and Victims*, 14(1), 39–53.
- Murphy, C. M., & O'Leary, K. D. (1989). Psychological aggression predicts physical aggression in early marriage. *Journal of Consulting and Clinical Psychology*, 57, 579–582. doi:10.1037/0022-006 X.57.5.579.
- Murphy, C. M., Hoover, S. A., & Taft, C. (1999, November). The multidimensional measure of emotional abuse: Factor structure and subscale validity. Paper presented at the annual meeting of the Association for the Advancement of Behavior Therapy. Toronto: Canada.
- Nabors, E. L., & Jasinski, J. L. (2009). Intimate partner violence perpetration among college students: The role of gender role and gendered violence attitudes. *Feminist Criminology.*, 4(1), 57–82. doi:10.1177/1557085108325235.
- Neufeld, J., McNamara, J. R., & Ertl, M. (1999). Incidence and prevalence of dating partner abuse and its relationship to dating practices. *Journal of Interpersonal Violence*, 14, 125–137. doi:10.1177/088626099014002002.
- Nevitt, J., & Hancock, G. R. (1998). Relative performance of rescaling and resampling approaches to model chi-square and parameter standard error estimation in structural equation modeling. Paper presented at the annual meeting of the American Educational Research Association. California, USA: San Diego.
- O'Leary, K. D., & Jouriles, E. N. (1994). Psychological abuse between adult partners: Prevalence and impact on partners and children. In L. L'Abate (Ed.), *Handbook of developmental and family psychology* (pp. 330–349). New York: Wiley.
- Orpinas, P., Hsieh, H.-L., Song, X., Holland, K., & Nahapetyan, L. (2013). Trajectories of physical dating violence from middle to high school: Association with relationship quality and acceptability of aggression. *Journal of Youth and Adolescence*, 42(4), 551–565. doi:10.1007/s10964-012-9881-5.
- Price, E. L., Byers, E. S., & Dating Violence Research Team (1999). The attitudes towards dating violence scales: Development and initial validation. *Journal of Family Violence*, 14(4), 351–375.

- Reitzel-Jaffe, D., & Wolfe, D. A. (2001). Predictors of relationship abuse among young men. *Journal of Interpersonal Violence*, 16, 99–115. doi:10.1177/088626001016002001.
- Ryan, K. M., & Kanjorski, J. (1998). The Enjoyment of sexist humor, rape attitudes, and relationship aggression in college students. Sex Roles. 38, 743–756. doi:10.1023/A:1018868913615.
- Sakallı-Uğurlu, N. (2002). Çelişik duygulu cinsiyetçilik ölçeği: Geçerlik ve güvenirlik çalışması. *Türk Psikoloji Dergisi, 17*(49), 47–58.
- Sezer, Ö. (2008). Çiftler arası şiddeti kabul ölçeğinin Türkçeye uyarlanması: Geçerlik ve güvenirlik çalışmaları. İnönü Üniversitesi Eğitim Fakültesi Dergisi. 9(16), 1–15.
- Straus, M. A. (2004). Prevalence of violence dating against dating partners by male and female university students worldwide. *Violence Against Women*, 10, 790–811. doi:10.1177/1077801204265552.
- Straus, M. A., Hamby, S. L., Boney-McCoy, S., & Sugarman, D. B. (1996). The Revised Conflict Tactics Scale (CTS2): Development and preliminary psychometric data. *Journal of Family Issues*, 17, 283–316. doi:10.1177/019251396017003001.
- Tabachnick, B. G., & Fidell, L. S. (2007). *Using multivariate statistics* (5th ed.). Needham Heights: Allyn and Bacon.
- Toplu, E., & Hatipoglu-Sümer, Z. (October, 2011). Flört ilişkisinde şiddetin yaygınlığı ve türleri. Paper presented at the meeting of the XI. Selçuk, Izmir: Ulusal Psikolojik Danışma ve Rehberlik Kongresi.
- Toplu-Demirtaş, E. (2015). Psychological aggression perpetration among dating college students: The interplay of societal, parental, and personal factors (Unpublished doctoral dissertation). Ankara: Middle East Technical University.
- Toplu-Demirtaş, E., & Hatipoğlu-Sümer, Z. (2013). Psychometric properties of the Turkish adaptation of multidimensional measure of emotional abuse (MMEA) scale. Paper presented at the meeting of İstanbul 2013 World Congress of Psychological Counseling and Guidance. Boğaziçi University, İstanbul.
- Turhan, E., Guraksin, A., & Inandi, T. (2006). Validity and reliability of the Turkish version of the revised Conflict Tactics Scales. *Turkish Journal of Public Health*, 4(1), 1–13.
- Ullman, J. B. (2006). Structural equation modeling. In B. G. Tabachnick & L. S. Fidell (Eds.), *Using multivariate statistics* (5th ed., pp. 653–771). Boston: Allyn & Bacon.
- Yumuşak, A. (2013). Üniversite öğrencilerinin flört şiddetine yönelik tutumları, toplamsal cinsiyetçilik ve narsisistik kişilik özellikleri arasındaki ilişki, Unpublished master's thesis. Eskişehir: Gaziosmanpaşa Üniversitesi.
- Yumuşak, A., & Şahin, R. (2014). Flörtte şiddete yönelik tutum ölçeklerinin geçerlik ve güvenirlik çalışması. *Elektronik Sosyal Bilimler Dergisi*, 13(49), 233–252. doi:10.17755/esosder.55295.

